MetWest Unconstrained Bond Fund

A Sub-Fund of TCW Funds, a Luxembourg-domiciled UCITS

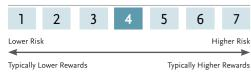


AUGUST 31, 2019 | SHARE CLASS: AEHE | ISIN: LU1271656883 | BLOOMBERG: TCWMUHE LX

Sub-Fund Size US\$ 604.68 Million Net Asset Value

Net Asset Val € 100.76

Risk Level



Investment Objective & Philosophy

The Sub-Fund seeks to provide investors with positive long-term returns irrespective of general securities market conditions.

Share Class (AEHE)

Description	Retail
NAV Currency	EUR
Currency Exposure	EUR (hedged)
Dividend	Reinvested

Characteristics	Sub-Fund	Index
Number of Positions	751	_
Average Rating	Α	AAA
Average Maturity	5.13 Yrs	0.13 Yrs
Spread Duration	4.77 Yrs	0.00 Yrs
Effective Duration	1.80 Yrs	0.12 Yrs
Average Coupon	4.72%	2.28%
Average Price	\$106.11	_
Current Yield	4.62%	2.28%
Yield to Maturity	2.97%	2.28%
Tracking Error (3 Years)	1.01%	_
Standard Deviation (3 Years)	1.04%	0.11%

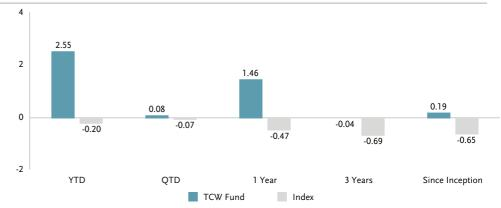
Codes

ISIN	LU1271656883
Bloomberg	TCWMUHE LX
WKN	A14XHY
SEDOL	BYWZXF6
Telekurs	29061896

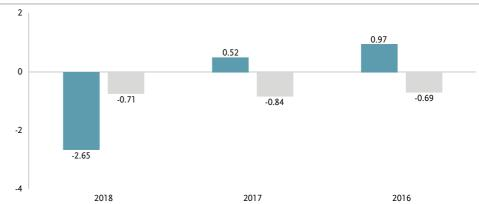
Monthly Returns (%)

							Year							
													100	
	Jan	Feb	Mar	Apr	May	Jun	Jul	Aug	Sep	Oct	Nov	Dec	Sub-Fund	Index
2019	0.71	0.06	0.57	0.26	0.16	0.69	-0.17	0.25					2.55	-0.20
2018	-0.28	-0.47	-0.17	-0.32	-0.10	-0.29	0.12	-0.12	-0.08	-0.61	-0.61	0.24	-2.65	-0.71
2017	0.08	-0.01	0.11	0.11	0.21	0.05	0.00	0.15	-0.24	0.03	0.07	-0.04	0.52	-0.84
2016	-0.19	-0.30	0.42	0.50	0.19	-0.20	0.44	0.58	0.00	-0.09	-0.36	-0.01	0.97	-0.69
2015	_	_	_	_	_	_	_	_	-0.30	-0.10	-0.10	0.21	_	_

Performance (%)



Calendar Year Performance (%)



Not annualized if less than one year. Source: Morningstar. All returns are net of fees. Past performance is no guarantee of future results.

General Sub-Fund Information

;	Sub-Fund Managers	Tad Rivelle; Laird Landmann; Stephen M. Kane, CFA; Bryan Whalen, CFA
)	Legal Status	Sub-Fund of a Luxembourg SICAV - UCITS
	Countries of Registration	BE, CH, ES, FR, GE, LU, IT
	Custodian Bank	Société Générale Bank & Trust
	Inception Date	7 August 2015
	Close of Fiscal Year	30 September

Subscription/Redemption Information

NAV Valuation	Daily Forward Pricing
Subscription/Redemption Deadline	10:00 PM Luxembourg time
Minimum Subscription	1 Share

Fees

Management Fees	1.40%
Total Expense Ratio	1.65%
Performance Fees	None
Maximum Subscription Fee	Up to 4.50% to the benefit of the distributor
Redemption Fee	None

MetWest Unconstrained Bond Fund

A Sub-Fund of TCW Funds, a Luxembourg-domiciled UCITS



3.75

Top Ten Securities (%)1

Issue (Coupon, Maturity)	Weight
CASH	4.19
TCW FUNDS- EM INCOME FUND (UCITS)	1.35
GSAMP 2006-HE1 M1 2.535% 1/25/2036	0.84
DBRR 2011-LC2 A4A 4.537% 7/12/2044	0.75
FN AN7345 3.210% 11/1/2037	0.71
SAMI 2007-AR3 2A1 2.335% 9/25/2047	0.68
FHMS Q004 A2H 3.056% 1/25/2046	0.65
SLMA 2012-7 A3 2.795% 5/26/2026	0.65
FNA 2017-M15 A1 3.058% 9/25/2027	0.64
Csmc Trust 2015-Glpb 3.639% 11/15/2034	0.61

Sector Distribution (%)

Increase and Cuada

Investment Grade	24.82	U.S. Treasuries	1.89	В
Non-Agency RMBS	24.26	U.S. Agencies	13.46	CC
CMBS	23.55	AAA	19.21	CC
ABS	13.40	AA	4.36	C
High Yield	4.90	Α	11.90	D
Emerging Markets	2.02	BBB	21.40	No
Agency RMBS	1.62	BB	8.56	Ca
Government Other	0.00	Currency Distr	ibutior	ı (%
Cash and Equivalents	5.42	U.S. dollar		100
Country Breakdown (%)		Duration (%)		

Credit Quality (%)2

6	U.S. Agencies	13.46	CCC	6.47
5	AAA	19.21	CC	1.76
0	AA	4.36	С	0.01
0	Α	11.90	D	1.79
2	BBB	21.40	Not Rated	0.00
2	BB	8.56	Cash and Equivalents	5.42
0	6 5:		10(1)	

Currency Distribution (%)

United States	93.94	Canada	0.35
Great Britain	1.50	Netherlands	0.27
Multi-EM	1.35	Belgium	0.13
Germany	0.83	Australia	0.11
Mexico	0.57	Bermuda	0.10
Ireland	0.40	France	0.07
Luxembourg	0.36		

	Duration (%)			
5	0-1 Year	52.49	7-10 Years	7.30
7	1-3 Years	13.73	10-20 Years	8.15
3	3-5 Years	12.97	Over 20 Years	0.00
1	5-7 Years	5.36		

Index

ICE BofAML U.S. Dollar 3-Month Deposit Offered Rate Average - Tracks the performance of a basket of synthetic assets paying Libor to a stated maturity. The index is not available for direct investment; therefore, its performance does not reflect a reduction for fees or expenses incurred in managing a portfolio.

RISK

The Risk Level Indicator on the first page suggests the relationship between risk and potential returns when investing in the Sub-Fund. This Share Class has a ranking of 4, which indicates that there is typically a higher risk for up and downturns in the net asset value. This ranking is typically used to indicate a level of risk that is greater than other Sub-Funds that invest in assets such as bonds issued by organizations with high credit quality domiciled in developed markets, but less than Sub-Funds that invest in assets such as equity. Historical data, such as is used in calculating the Risk Level Indicator, may not be a reliable indication of the future risk profile of the Sub-Fund. The risk and reward category shown is not guaranteed to remain unchanged and may shift over time. Category 1 does not mean a risk-free investment.

The following risks are materially relevant to the Sub-Fund but are not adequately captured by the Risk Level Indicator and may cause additional loss: Liquidity risk refers to the possibility that the Sub-Fund may lose money or be prevented from earning capital gains if it cannot sell a security at the time and price that is most beneficial to the Sub-Fund. Credit risk refers to the likelihood of the Sub-Fund losing money if an issuer is unable to meet its financial obligations, such as the payment of principal and/or interest on an instrument, or goes bankrupt. Counterparty risk refers to the fact that individually negotiated or over-the-counter derivatives, such as swap agreements or currency forwards, are subject to counterparty risk, which is the risk that the other party to the contract will not fulfill its contractual obligations, which may cause losses or additional costs to a Sub-Fund. Cross-liability risk: While there is no cross-liability between Sub-Funds under Luxembourg law there can be no assurance that such provisions of Luxembourg law will be effective in other jurisdictions. There is cross-liability between Classes of the same Sub-Fund. Operational risk refers to a failure or delay in the systems, processes and controls of the Sub-Fund or its service providers (including all safekeeping of assets) which could lead to losses for the Sub-Fund.

GENERAL

This marketing document is issued by TCW Funds (the "Fund"). It is neither directed to, nor intended for distribution or use by, any person or entity who is a citizen or resident of or located in any locality, state, country or jurisdiction where such distribution, publication, availability or use would be contrary to law or regulation. Only the latest version of the Fund's prospectus, key investor information documents, articles of incorporation, annual and semi-annual reports (if any) may be relied upon as the basis for investment decisions. These documents and other information regarding the Fund are available at no cost on www.fundsquare.net, www.tcwfunds.com, or at TCW Funds, 28-32, Place de la Gare, L-1616 Luxembourg.

The information and data presented in this document are not to be considered as an offer or solicitation to buy, sell or subscribe to any securities or financial instruments. Information, opinions and estimates contained in this document reflect a judgment at the original date of publication and are subject to change without notice. The Fund has not taken any steps to ensure that the securities referred to in this document are suitable for any particular investor and this document is not to be relied upon in substitution for the exercise of independent judgment. Tax treatment depends on the individual circumstances of each investor and may be subject to change in the future. Before making any investment decision, investors are recommended to ascertain if this investment is suitable for them in light of their financial knowledge and experience, investment goals and financial situation, or to obtain specific advice from an industry professional.

FOR RESIDENTS IN SWITZERLAND ONLY

The state of the origin of the fund is Luxembourg. In Switzerland, the representative is ACOLIN Fund Services AG, Leutschenbachstrasse 50, CH-8050 Zurich, whilst the paying agent is Banque Cantonale de Genève, 17, quai de l'Ile, CH-1204 Geneva. The prospectus, the Key Investor Information Documents, the articles of association as well as the annual and semi-annual reports may be obtained free of charge from the representative. In respect of the units distributed in or from Switzerland, the place of performance and jurisdiction is at the registered office of the representative. The current document is intended for information purposes only and shall not be used as an offer to buy and/or sell shares. Past performance is no indication of current or future performance. The performance data do not take account of the commissions and costs incurred on the issue and redemption of units.



¹ It should not be assumed that an investment in the securities listed was or will be profitable. Security percentages are calculated on the total net asset value, including cash and cash equivalents.

² Includes all securities backed by the full faith and credit of the U.S. Government.

Portfolio characteristics and holdings are subject to change at any time.