

Quoniam Funds Selection SICAV

Euro Credit

EUR I dis

Fund Currency: EUR ISIN: LU1120174880 Figures as of: 31/03/2020



About us

Quoniam is an active quantitative asset manager founded in Frankfurt am Main, Germany. We have successfully applied our investment philosophy for 20 years. Based on our scientific approach, we strive to deliver first-class performance results for our institutional investors.

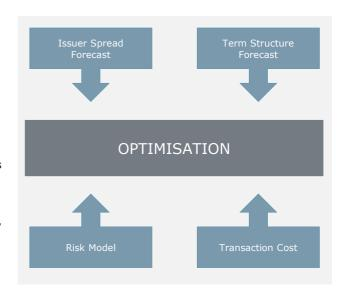
Strategy

Our Credit strategy offers active portfolio management with a beta of 1 and a moderate tracking error budget aiming to achieve an optimal balance between alpha and tracking error (Information Ratio).

In order to maximise alpha, we select securities based on fundamental analysis. By means of a variety of financial metrics, we determine the fair spread for each corporate bond. By comparing the fair spread with traded spreads, we identify alpha potential for the entire investible universe. Systematic duration overlay management generates additional return potential and is based on forecasts from our proprietary interest rate model.

Our proprietary risk model ensures extensive diversification and tailor-made risk management. Finally, all information regarding returns, interest rates, costs and risks are integrated in our optimisation process. Quoniam has successfully managed credit strategies since 2005.

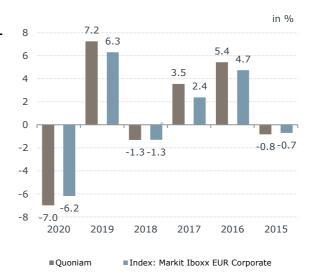
The investment universe comprises 3,500 EUR credit bonds.



Performance (net of fees)

Time period*	Quoniam	Index
1 month	-7.69%	-6.92%
ytd	-6.98%	-6.18%
1 year p.a.	-3.76%	-3.40%
3 years p.a.	0.38%	0.17%
5 years p.a.	0.95%	0.67%
Since inception p.a.	4.47%	4.34%
Inception date (Mutual fund)	04/2009	

Index: Markit Iboxx EUR Corporate



Total Carbon Footprint

Benchmark

169.3

ESG-S	Score	5.6	_				Tota
8.6-10.0	7.1-8.6	5.7-7.1	4.3-5.7	2.9-4.3	1 4-2 9	0.0-1.4	Fund
0.0-10.0	7.1-0.0	5.7-7.1	4.5-5.7	2.9-4.5	1.4-2.9	0.0-1.4	130.4

ESG Score: all figures are weighted over the whole reporting period. Appearance of overlap in the score ranges is due to rounding error. The 0 to 10 scale is divided into 7 equal parts.

Source: MSCI

Carbon Footprint: weighted average carbon intensity measured in T of CO2 equivalents	
per million of USD revenues. The indicator is the sum of Scope 1 (direct emissions) and	
Scope 2 (indirect emissions that result from the consumption of electricity purchased by	/
the company). The portfolio Carbon Footprint is a value-weighted average of the holding	gs
in the portfolio. All figures are weighted over the whole reporting period.	

Difference

-38.9

Reduction (%)

-23

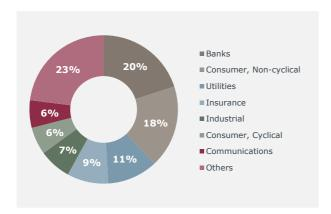
^{*} Inception date for the EUR Class (I Shares) is 28th November 2014. The information shown prior to the inceptiondate is based on the historical performance of the sub-fund incepted on 25th March 2009 (ISIN: LU374936515).

Quoniam Funds Selection SICAV

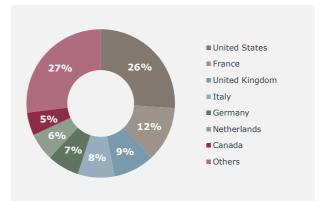
Euro Credit

EUR I dis

Sector Allocation



Country Allocation



Portfolio Characteristics

Portfolio Characteristics*	Quoniam	Index	Portfolio Characteristics*	Quoniam	Index
Fund size in EUR	517.1 mn		ModDuration	5.24	5.10
Sharpe Ratio	0.98	1.04	Maturity	5.79	5.53
Volatility	4.44	4.05	Yield	2.08	1.82
Tracking Error	0.71		Credit Spread	2.64	2.38
Information Ratio	0.75		Coupon	1.72	1.74
No. of Issuers	198	555	Rating	Baa1	Baa1

Fund Information

Key Facts	Key Facts	
Inception date (I shares)	28 November 2014	Value date
WKN	A12C7G	Custodian bank

WKN A12C7G **QUFXEUI** Bloomberg Fund currency **EUR** Appropriation of earnings Distributing

Registered countries DE, LU, GB, NO, FR Flat fee 0.10% p.a.

Management fee

Performance fee

Disclaimer

The use of investment services as well as investments in financial instruments are conjoint with risks. For more information and guidance on opportunities and risks, please visit www.quoniam.com/risikohinweis

This document was produced by Quoniam Asset Management GmbH (hereafter "Quoniam") using reasonable care and to the best of our knowledge and belief. It is provided for information purposes only and is for the exclusive use of the recipient. The opinions, appraisals and information expressed in this document are those of Quoniam or derived from publicly available sources at the time of writing and are subject to change at any time without notice. However, Quoniam provides no guarantee with regard to its content, completeness and topicality.

This document is expressly not intended for use by retail clients within the meaning of article 4 (1) (11) of Directive 2014/65/EU (MiFID II). Excluding documents compiled for investment committee meetings or those compiled in order to fulfil contractual obligations (e.g. reporting), this document qualifies as marketing material that has been published for advertising purposes only. We hereby expressly note, that the information provided do not constitute a statement of assets in accordance with applicable investment law. Consequently, we advise the recipient to turn themselves to the respective investment company.

For more detailed information, in particular a description of the mentioned funds' risks and rewards, please refer to the prospectus, the key investor information document and the most recently published annual and semi-annual report. These publications are available upon request and free of charge from the German payment and information agents, DZ BANK AG (Frankfurt/Main). The aforementioned documents constitute the sole binding basis for the purchase of fund units.

The information contained herein does not consider any personal and financial circumstances of the recipient. Therefore it does not constitute an offer or a recommendation to buy or sell financial instruments or banking services. Neither historical nor future performance simulations and financial market scenarios are a guarantee for current or future performance. We advise the recipient to seek investment advice in order to ensure that information provided is in line with their own circumstances. This document has not been prepared in accordance with legal requirements designed to promote the independence of investment research. Further, it is not subject to any prohibition on dealings ahead of the dissemination of investment research. As a consequence information and opinions herein must not be read as independent investment research.

T+3 (Forward Pricing)

DZ Privatbank S.A.

0.25% p.a.

N/A

This document shall not be reproduced or passed on to third parties either in part or in full without the written permission of Quoniam. Quoniam is authorised and supervised by the Federal Financial Supervisory Authority (Bundesanstalt für Finanzdienstleistungs-aufsicht) and is subject to limited regulation by the Financial Conduct Authority. Details about the extent of our regulation by the Financial Conduct Authority are available upon request

Quoniam processes your personal data including name, gender, postal address, e-mail address, phone number and job title within our business correspondence based on article 6 paragraph 1 lit. b) and f) GDPR. Controller in terms of article 4 number 7 GDPR is Quoniam Asset Management GmbH, Westhafenplatz 1, 60327 Frankfurt am Main. For further information please read the data privacy section in our legal notices. You do not want to receive further information from Quoniam? Please send an e-Mail to dataprotection@quoniam.com

2020 © Quoniam Asset Management GmbH. All rights reserved.