Quoniam Funds Selection SICAV European Equities Dynamic

Fund Currency: EUR ISIN: LU1120174377 Figures as of: 31/07/2020

910100011am



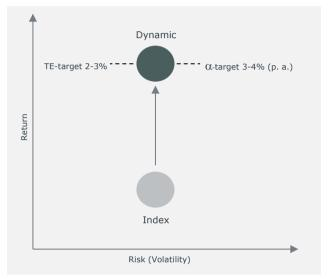
About us

Quoniam is an active quantitative asset manager founded in Frankfurt am Main, Germany. We have successfully applied our investment philosophy for 20 years. Based on our scientific approach, we strive to deliver first-class performance results for our institutional investors.

Strategy

The Quoniam Dynamic strategy offers active and integrated multi-factor investing. Our unique approach enables us to systematically exploit market inefficiencies across the investment universe to generate alpha potential. In order to maximise alpha, we select stocks based on active and integrated multi-factor investing. Our investment decisions ground on a comprehensive analysis of the fundamental risk and return characteristics of companies and their relative attractiveness. By means of 50 financial metrics, we identify multiple factor premia (Value, Quality and Sentiment) for alpha generation. Through the coverage of the entire investment universe we are able to identify attractive investment opportunities in small- and midcaps to implicitly exploit the Size premia as well. The strategy aims to achieve a good balance between alpha (outperformance) and tracking error.

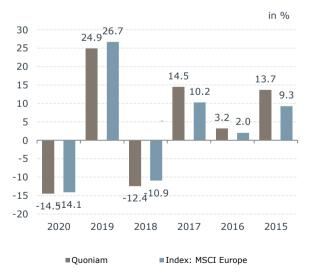
The investment universe comprises 3,000 European stocks.



Performance (net of fees)

| Time period* | Quoniam | Index |
|------------------------------|---------|---------|
| 1 month | 0.08% | -1.37% |
| ytd | -14.46% | -14.09% |
| 1 year p.a. | -6.95% | -7.06% |
| 3 years p.a. | -0.58% | 0.17% |
| 5 years p.a. | 1.25% | 0.23% |
| Since inception p.a. | 10.07% | 7.79% |
| Inception date (Mutual fund) | | 09/2011 |
| | | |

Index: MSCI Europe



ESG-Score 5.9 8.6-10.0 7.1-8.6 5.7-7.1 4.3-5.7 2.9-4.3 1.4-2.9 0.0-1.4

ESG Score: all figures are weighted over the whole reporting period. Appearance of overlap in the score ranges is due to rounding error. The 0 to 10 scale is divided into 7 equal parts. Source: MSCI

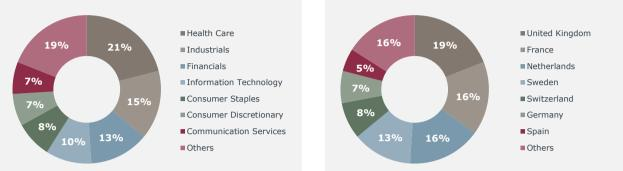
Total Carbon Footprint

| Fund | Benchmark | Difference | Reduction (%) | | |
|--|-----------|------------|---------------|--|--|
| 115.0 | 146.5 | -31.4 | -21 | | |
| Carbon Footprint: weighted average carbon intensity measured in T of CO2 equivalents per million of USD revenues. The indicator is the sum of Scope 1 (direct emissions) and Scope 2 (indirect emissions that result from the consumption of electricity purchased by the company). The portfolio Carbon Footprint is a value-weighted average of the holdings in the portfolio. All figures are weighted over the whole reporting period. | | | | | |

* Inception date for the EUR Class (I Shares) is 28th November 2014. The information shown prior to the inceptiondate is based on the historical performance of the sub-fund incepted on 9th September 2011 (ISIN: LU374936432).

European Equities Dynamic

Sector Allocation



Portfolio Characteristics

| Portfolio Characteristics* | Quoniam | Index | Portfolio Characteristics* | Quoniam | Index |
|----------------------------|----------|-------|----------------------------|---------|-------|
| Fund size in EUR | 159.8 mn | | Price/Earnings | 12.52 | 15.27 |
| Sharpe Ratio | 0.74 | 0.61 | Dividend Yield | 2.73 | 2.98 |
| Volatility | 13.75 | 12.83 | Return on Equity | 13.79 | 14.69 |
| Tracking Error | 3.43 | | Price/Cash Flow | 7.41 | 8.78 |
| Beta (3 Years) | 0.99 | 0.98 | No. of Issuers | 156 | 435 |

Fund Information

| Key Facts | | Key Facts | | |
|---------------------------|---|-----------------|-----------------------|--|
| Inception date (I shares) | 28 November 2014 | Value date | T+3 (Forward pricing) | |
| WKN | A12C7B | Custodian bank | DZ Privatbank S.A. | |
| Bloomberg | QEUREUI | Management fee | 0.60% p.a. | |
| Fund currency | EUR | Performance fee | N/A | |
| Appropriation of earnings | Distributing | Flat fee | 0.10% p.a. | |
| Registered countries | DE, LU, AT, GB, CH, SE, NO, NL, FI, FR | | | |

Disclaimer

The use of investment services as well as investments in financial instruments are conjoint with risks. For more information and guidance on opportunities and risks, please visit www.quoniam.com/risikohinweis

This document was produced by Quoniam Asset Management GmbH (hereafter "Ouoniam") using reasonable care and to the best of our knowledge and belief. It is provided for information purposes only and is for the exclusive use of the recipient. The opinions, appraisals and information expressed in this document are those of Quoniam or derived from publicly available sources at the time of writing and are subject to change at any time without notice. However, Quoniam provides no guarantee with regard to its content, completeness and topicality.

This document is expressly not intended for use by retail clients within the meaning of article 4 (1) (11) of Directive 2014/65/EU (MiFID II). Excluding documents compiled for investment committee meetings or those compiled in order to fulfil contractual obligations (e.g. reporting), this document qualifies as marketing material that has been published for advertising purposes only. We hereby expressly note, that the information provided do not constitute a statement of assets in accordance with applicable investment law. Consequently, we advise the recipient to turn themselves to the respective investment company

For more detailed information, in particular a description of the mentioned funds' risks and rewards, please refer to the prospectus, the key investor information document and the most recently published annual and semi-annual report. These publications are available upon request and free of charge from the German payment and information agents, DZ BANK AG (Frankfurt/Main). The aforementioned documents constitute the sole binding basis for the purchase of fund units.

The information contained herein does not consider any personal and financial circumstances of the recipient. Therefore it does not constitute an offer or a recommendation to buy or sell financial instruments or banking services. Neither historical nor future performance simulations and financial market scenarios are a guarantee for current or future performance. We advise the recipient to seek investment advice in order to ensure that information provided is in line with their own circumstances. This document has not been prepared in accordance with legal requirements designed to promote the independence of investment research. Further, it is not subject to any prohibition on dealings ahead of the dissemination of investment research. As a consequence information and opinions herein must not be read as independent investment research.

This document shall not be reproduced or passed on to third parties either in part or in full without the written permission of Quoniam. Quoniam is authorised and supervised by the Federal Financial Supervisory Authority (Bundesanstalt für Finanzdienstleistungs-aufsicht) and is subject to limited regulation by the Financial Conduct Authority. Details about the extent of our regulation by the Financial Conduct Authority are available upon request.

Quoniam processes your personal data including name, gender, postal address, e-mail address, phone number and job title within our business correspondence based on article 6 paragraph 1 lit. b) and f) GDPR. Controller in terms of article 4 number 7 GDPR is Quoniam Asset Management GmbH, Westhafenplatz 1, 60327 Frankfurt am Main. For further information please read the data privacy section in our legal notices. You do not want to receive further information from Quoniam? Please send an e-Mail to dataprotection@guoniam.com.

2020 © Ouoniam Asset Management GmbH. All rights reserved.

Country Allocation